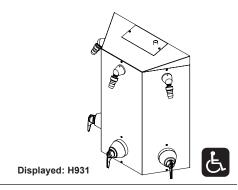
Location:



H931 Surface Mounted Shower System **Specification Submittal**

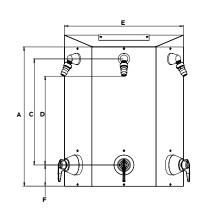


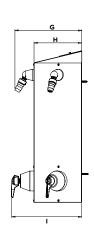
Model Numbers		Feature Highlights	
□ н931	Through wall piping configuration	 Three pressure balancing mixing valves with screw driver service stops and adjustable stop screw to limit handle turn Shower heads are Fre-Flo All brass with ball joint Stainless steel covering to be 18 gauge with #4 brush finish 2.0 gpm (7.6 L/min) standard flow rate 	
		Warranty	
Compliance		Limited Lifetime - to the original end purchaser in consumer/residential	
- ASME A112.18.1/CSA B125.1		installations. 10 Years - for commercial/industrial	
- ASSE 1016	c	installations. Refer to www.symmons.com/warranty for complete warranty information.	

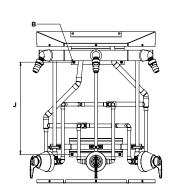
Architectural/ Engineering Specification

Symmons 1 Mode Hand Shower Unit ______ Includes Three pressure balancing mixing valves with screw driver service stops and adjustable stop screw to limit handle turn, Shower heads are Fre-Flo, All brass with ball joint, Stainless steel covering to be 18 gauge with #4 brush finish, 2.0 gpm (7.6 L/min) standard flow rate. 10 Year Commercial Warranty. ASME A112.18.1/CSA B125.1, ASSE 1016 compliant.

Dimensions







	Measurements	
Α	26-1/4", 667 mm	
В	1/4"[8mm] DIAMETER 11/4"[32mm] DEEP	
С	20", 508 mm	
D	16-3/4", 425 mm	
Е	22-7/16", 570 mm	
F	4", 102 mm	
G	12-5/8", 320 mm	
Н	9", 229 mm	
ı	13-1/4", 335 mm	
J	17-7/16", 442 mm	