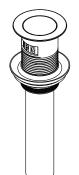
Location:



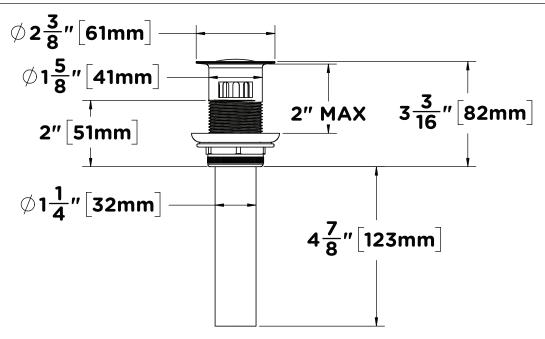
RL324 PUSH-POP DRAIN ASSEMBLY **Operation and Maintenance Manual**



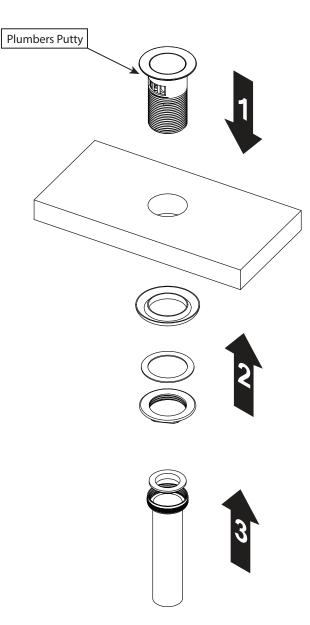
Model Numbers		Feature Highlights
□ RL324	PUSH POP DRAIN ASSEMBLY	PUSH POP DRAIN ASSEMBLY SHALL FEATURE OVERFLOW AND PUSH TO OPEN AND PUSH TO
Options/ Modifications		CLOSE DRAIN MECHANISM. • PUSH POP DRAIN ASSEMBLY SHALL BE METAL
STN MB	Satin Nickel finish Matte Black finish Brushed Bronze finish	CONSTRUCTION PLATED IN POLISHED CHROME FINISH.
Note: Append appropriate suffix to model number.		Warranty
Compliance		Limited Lifetime - to the original end purchaser in consumer/residential installations. 10 Years - for commercial/industrial installations. Refer to www.symmons.com/warranty for complete warranty information.
- ASME A112.18.2-2020/CSA B125.2-20		
WARNING: This product can expose you to chemicals including lead, which is known to the state of		

WARNING: This product can expose you to chemica including lead, which is known to the state of California to cause cancer, birth defects, or other reproductive harm. For more information, go to www.P65Warnings.ca.gov.

Dimensions







Symmons Industries, Inc. • 31 Brooks Drive • Braintree, MA 02184 • Phone: (800) 796-6667 • Fax: (800) 961-9621 Copyright © 2022 Symmons Industries, Inc. • symmons.com • gethelp@symmons.com • ZV-3540 REV A • 071122